

BURBANK POLICE DEPARTMENT

Scott LaChasse, Chief of Police 200 North Third Street, Burbank, California 91502-1201 www.burbankpd.org

June 8, 2017

The Burbank Police Department is genuinely appreciative of all community members who recently participated in our 2017 Community Study. The response to this study is reassuring to the men and women of the Burbank Police Department who strive to foster a positive working relationship with the community. This effort also reflects the Department and City's objective to be truly transparent and open.

The results of this year's Community Study, which are contained in the following report, are taken seriously. The results have been combined with other data to enhance our attention to issues pertaining to speeding and reckless driving, traffic congestion, the transient population, graffiti and gang activity, and residential and commercial break-ins, among others.

The approbation in respect to the Burbank Police Department's response times, professionalism, courteousness, service-excellence, and fairness are a credit to our personnel. The Burbank Police are committed to meeting and surpassing your expectations of excellent service delivery and treatment.

Our City is not unlike any other community; that is, we all face unique and demanding challenges. The difference here in Burbank is that we seek to continuously improve in every way possible. Consequently, it is not necessary to wait until the next Community Study is conducted in order to identify and address issues facing and concerning our citizens. Simply contact the Burbank Police Department at any time, with any concern. We encourage you to follow the Burbank Police Department on social media and learn more about the services we provide on our website, at www.BurbankPD.org. Members of our community are encouraged to contact our Community Outreach and Personnel Services (COPS) Bureau for questions, concerns, or information regarding any of our community-oriented policing programs.

Again, we appreciate your valuable input. Be assured that we are committed to service excellence, as well as professional and courteous treatment and continued improvement.

Onward and upward,

Scott LaChasse Chief of Police Mike Albanese Deputy Chief

Denis Cremins Captain, Patrol Division Armen Dermenjian Captain, Support Services Jösephine Wilson Police Administrator

RESPECT INTEGRITY EXCELLENCE

Burbank Police Department

2017 COMMUNITY STUDY







Burbank Police Department 200 N. Third St. Burbank, CA 91502

Chief of Police: Scott LaChasse www.BurbankPD.org

(THIS PAGE INTENTIONALLY LEFT BLANK)

TABLE OF CONTENTS

I.	Introduction	. 3
II.	Mission Statement	. 3
III.	Executive Summary	. 4
IV.	Methodology	. 4
V.	Demographics	5
	Gender of the Respondent	
	Age of the Respondent5	
	Respondent's Relationship to Burbank 5	
	Respondents by Zip Code	
VI.	Quality of Service	7
	Contact with the Burbank Police Department	
	Nature of Contact with the Burbank Police Department 7	
	Quality of Police Services	
VII.	Perceptions of Crime	. 10
	Police Presence in Burbank	
	Specific Crime Issues	
	Crime Concerns by Zip Code	
VIII.	Quality of Life	15
	Quality of Life Concerns by Zip Code	
IX.	Safety	. 19
	Perception of Safety – Specific Situations	
	5-Year Safety Perception Comparison	
	Overall Perception of Safety	
X.	Public Confidence & Satisfaction	. 22
XI.	Community Outreach	. 23
XII.	Summary	. 25
XIII.	Copy of the Survey Questionnaire	. Appendix A

Introduction

Effective law enforcement relies on public trust and support, open lines of communication, and community outreach. The Burbank Police Department fosters strong and positive relationships with community members and is committed to community-oriented policing efforts and providing quality police services through continuous evaluation and improvement.

In an ongoing effort to assess and improve the services provided, this community study was launched in March of 2017. The study was developed, distributed and analyzed by the Burbank Police Department. The objective of the study was to gain feedback from the citizens of Burbank and people who have had direct contact with the Burbank Police in order to evaluate our performance, police services we provide, and our handling of issues concerning crime, safety, and quality of life in the City of Burbank.

MISSION STATEMENT

The mission of the Burbank Police Department is to protect life and property, provide professional police services, and work in partnership with the community. This is accomplished through adherence to our core values:

RESPECT

Protect the rights and dignity of all people as determined by the Constitution of the United States and the laws of the State of California

INTEGRITY

Commitment to ethical behavior and acceptance of individual responsibility and accountability for all of our actions and decisions

EXCELLENCE

Quality through continuous improvement

EXECUTIVE SUMMARY

Between **March 30, 2017 and April 27, 2017**, residents, businesses and visitors of the City of Burbank were asked to participate in an anonymous survey to help critique and evaluate the performance and services of the Burbank Police Department. The survey included questions pertaining to demographics, quality of service, crime and safety issues, quality of life concerns, and community outreach. A total of 830 completed responses were received during the research period, with 181 partial responses and a total of 1,956 survey visits.

Questions in the survey were organized under the following dimensions:

- Respondent information; including gender, age, relationship to Burbank and zip code
- Quality of service; based on recent contact(s) with the Burbank Police Department
- Perceptions of crime, safety, and quality of life issues in Burbank
- Assessments of public confidence and satisfaction with the Burbank Police Department
- Familiarity with various Burbank Police Department programs

Based on the analysis of survey data, the Burbank Police Department received high ratings in this study.

METHODOLOGY

The survey instrument was developed by the Burbank Police Department Community Outreach and Personnel Services Bureau (COPS) with oversight by the Burbank Police Department Administration.

The survey period was four weeks in length and respondents were able to access the questionnaire online; using a computer, phone, or other mobile/web-enabled device. The survey was created with IP restriction in order to reduce the likelihood of multiple responses from the same device and to ensure the credibility of the results.

The study was advertised on the City of Burbank's website (www.burbankca.gov), Burbank Police Department website (www.burbankpd.org), Burbank Police social media pages (Facebook, Instagram, Twitter and Nixle), and was also covered in a news story by the Burbank Leader.

An outside company, Zoho Survey, was used to create and host the survey instrument. Data was compiled, tabulated and analyzed electronically. Results were then populated and organized in preparation for this final report.

Note: The results reported in this study can only be considered the opinions of survey participants. Not all respondents answered all questions, and the results cannot be generalized to represent the entire city population as a whole. The points of view and opinions expressed herein are representative of the survey participants and are not necessarily representative of the official position or policies of the Burbank Police Department.

DEMOGRAPHICS

The first dimension of this study focused on personal and demographic information of the respondent, including:

- The gender of the respondent
- The age range of the respondent
- The respondent's relationship to the City of Burbank
- The respondent's zip code in the City of Burbank

SUMMARY OF THE RESULTS

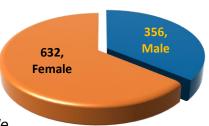
Q.1 Gender of the Respondent

36% **Male**

► 64% Female

Answered: 988 | Skipped: 23

The majority of respondents identified themselves as female.



Q.2 Age of the Respondent

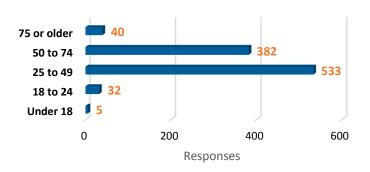
<1% Under 18

3% 18 to 24

54% **25 to 49** 39% **50 to 74**

4% **75 or older**

Answered: 992 | Skipped: 19



The majority of respondents were between the ages of 25 and 49.

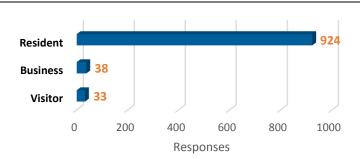
Q.3 Relationship to Burbank

93% Resident

4% Business

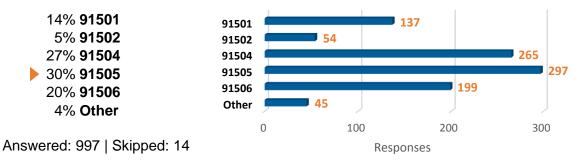
3% Visitor

Answered: 995 | Skipped: 16

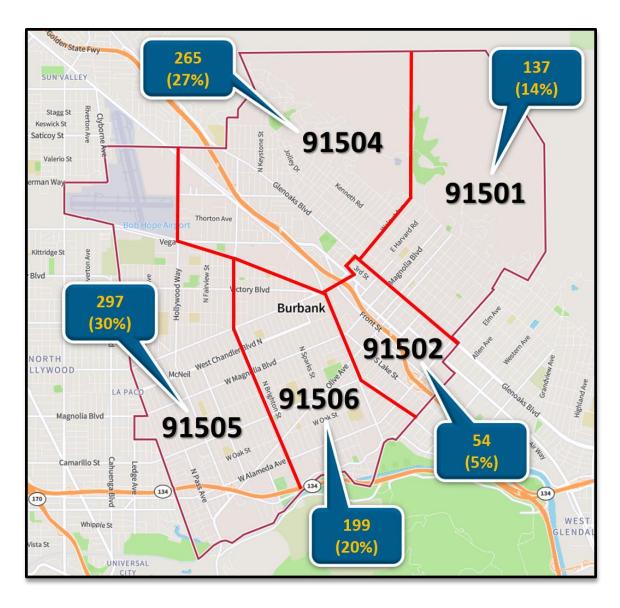


The majority of respondents identified themselves as residents of the City of Burbank.

Q.4 Zip Code of the Respondent



The majority of respondents were from zip code 91505. The top three responding zip codes were 91505, 91504 and 91506, in that order.



QUALITY OF SERVICE

The second dimension of this study focused on the quality of police services provided by the Burbank Police Department. Respondents provided input in the following performance categories:

- Response Times
- Courtesy
- Professionalism

- Helpfulness
- Fairness
- Ability to Address Concerns

This portion of the survey was controlled by *skip logic*. Question number five (Q.5) required a response from the respondent as to how many direct contacts they've had with the Burbank Police Department within the past 12 months. The respondent was only able to provide input regarding quality of service if they reported having at least one contact with the Burbank Police Department.

Of the total survey responses, 41% of respondents reported not having any direct contact with the Burbank Police Department. Therefore, only 59% of survey respondents were able to rate the Burbank Police Department's service in the above-listed performance categories.

SUMMARY OF THE RESULTS



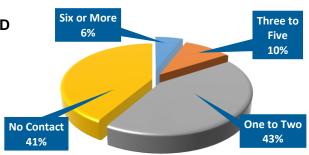
41% No contact

▶ 43% One to two

10% Three to five

6% Six or more

Answered: 1011 | Skipped: 0



Q.6 Nature of Contact with Burbank PD

▶ 55% Called the police

9% Traffic stop

12% Witness to an incident

10% Victim of a crime

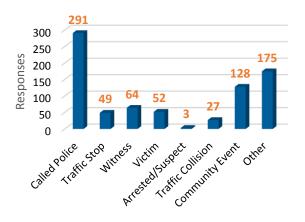
<1% Arrested / suspect in a crime

5% Traffic collision

24% Community event

33% Other

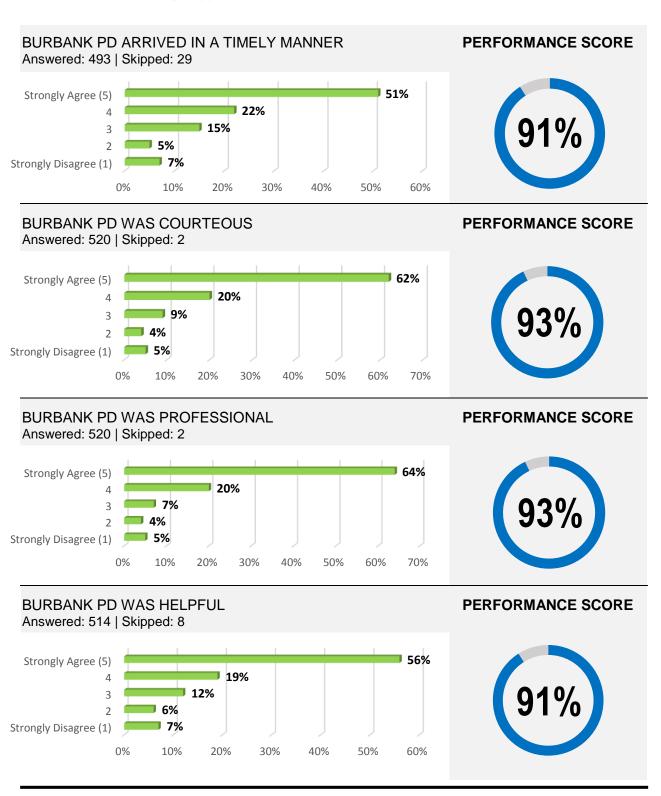
Answered: 531 | Skipped: 480



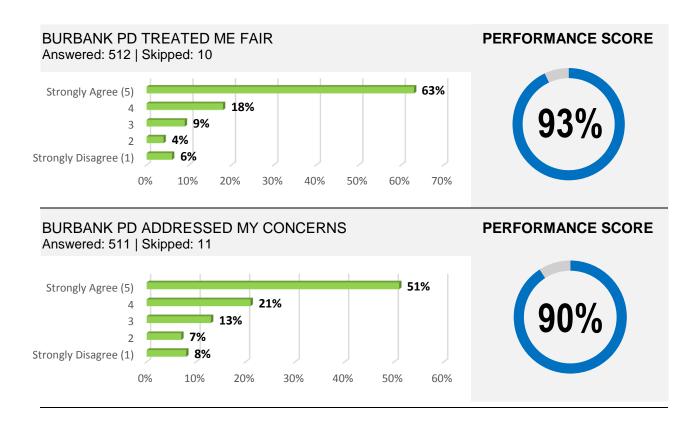
The majority of respondents came in contact with the Burbank Police by calling.

Q.7 Based on your recent contact(s) with the Burbank Police Department, please rate the following statements:

Answered: 522 | Skipped: 489



Q.7 (Performance Ratings – Continued)



PERCEPTIONS OF CRIME

The third dimension of the study focused on the perception of crime in the City of Burbank. Respondents were asked to provide input on the following:

- Police presence in the community
- Crime concerns, including:
 - Residential burglary
 - Commercial burglary
 - Theft
 - · Auto theft

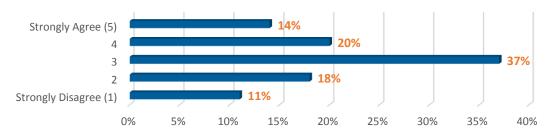
- · Gang violence & graffiti
- Driving under the influence
- · Speeding & reckless driving
- Violent crimes

SUMMARY OF THE RESULTS

Q.8 I feel there is a strong police presence in:

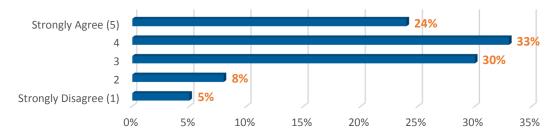
Answered: 858 | Skipped: 153

MY NEIGHBORHOOD



The majority of respondents were somewhat neutral when rating the strength of police presence in their particular neighborhoods.

THE CITY OF BURBANK

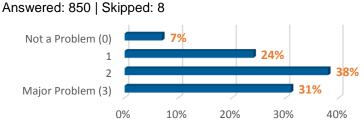


The majority of respondents agreed there is a strong police presence in the City of Burbank.

Q.9 Based on your perception, please rate the following crime issues in Burbank, with $\underline{0}$ representing no problem, $\underline{1}$ representing a neutral position, $\underline{2}$ a minor problem, and $\underline{3}$ representing a major problem:

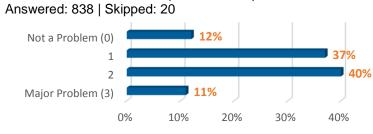
Answered: 858 | Skipped: 153

RESIDENTIAL BREAK-INS (BURGLARY)



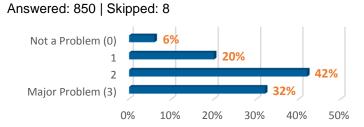


BUSINESS BREAK-INS (BURGLARY)



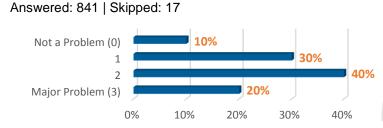


THEFT





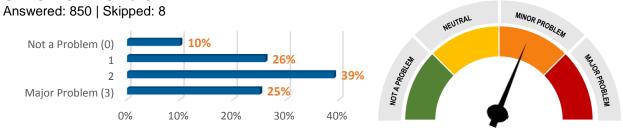
AUTO THEFT



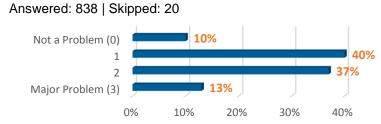


Q.9 (Perceptions of Crime Issues in Burbank – Continued)

GANG VIOLENCE & GRAFFITI

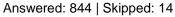


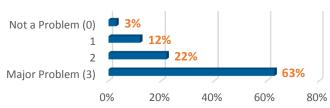
DRIVING UNDER THE INFLUENCE





SPEEDING / RECKLESS DRIVING

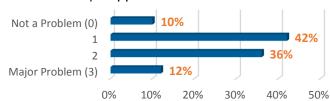






VIOLENT CRIMES

Answered: 845 | Skipped: 13





Q.10 Of the following crime issues, which is MOST concerning to you?

Answered: 849 | Skipped: 162

26% Break-ins (burglaries)

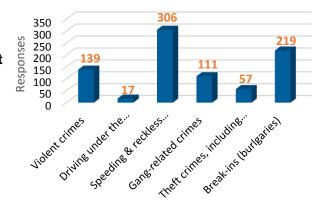
7% Theft crimes, including auto theft

13% Gang-related crimes

36% Speeding & reckless driving

2% Driving under the influence

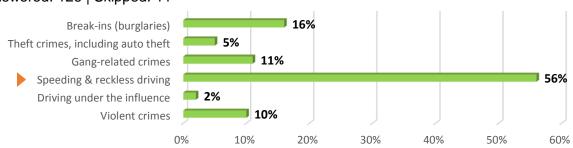
16% Violent crimes



CRIME CONCERNS BY ZIP CODE

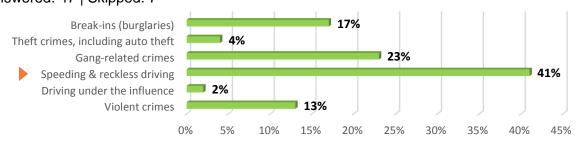
91501

Answered: 126 | Skipped: 11



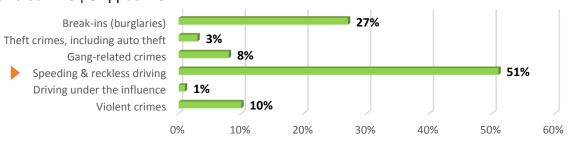
91502

Answered: 47 | Skipped: 7



91504

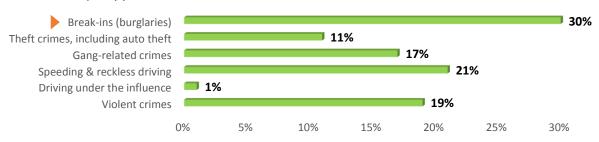
Answered: 220 | Skipped: 45



Q. 10 (Crime Concerns by Zip Code - Continued)

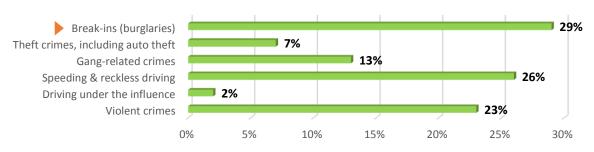
91505

Answered: 246 | Skipped: 51



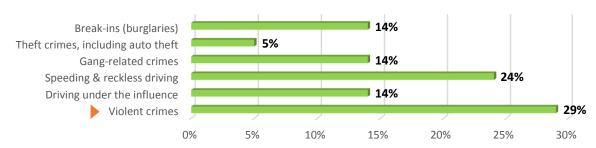
91506

Answered: 180 | Skipped: 19



OTHER

Answered: 21 | Skipped: 24



QUALITY OF LIFE

The fourth dimension of the study focused on Quality of Life issues and concerns in the City of Burbank. Respondents were asked to provide input and perceptions on the following:

- Graffiti / gang activity
- Transient population
- Traffic congestion
- Trash

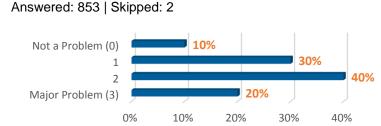
- Drugs
- Prostitution
- Loud music / parties

SUMMARY OF THE RESULTS

Q.11 Based on your perception, please rate the following quality of life issues in Burbank, with $\underline{0}$ representing no problem, $\underline{1}$ representing a neutral position, $\underline{2}$ a minor problem, and $\underline{3}$ representing a major problem:

Answered: 855 | Skipped: 156

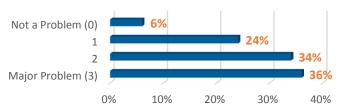






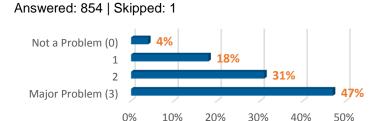
TRANSIENT POPULATION







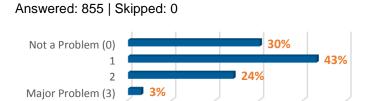
TRAFFIC CONGESTION





Q. 11 (Quality of Life Concerns - Continued)

TRASH



20%

30%

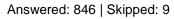
40%

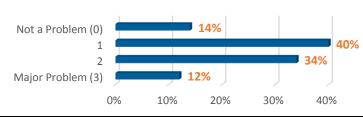
50%

10%



DRUGS

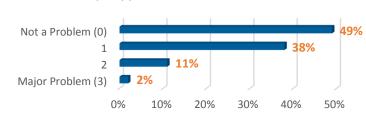






PROSTITUTION

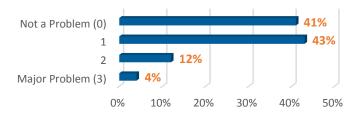
Answered: 842 | Skipped: 13





LOUD MUSIC / PARTIES

Answered: 846 | Skipped: 9





Q.12 Of the following quality of life issues, which is MOST concerning to you?

Answered: 846 | Skipped: 165

28% Graffiti / gang activity

26% Transient population

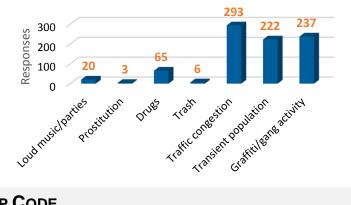
▶ 36% Traffic congestion

>1% Trash

8% Drugs

>1% Prostitution

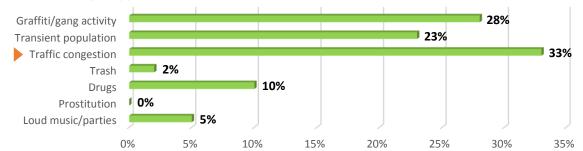
3% Loud music / parties



QUALITY OF LIFE CONCERNS BY ZIP CODE

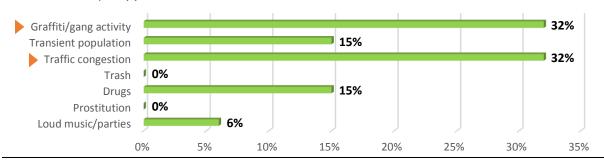
91501

Answered: 125 | Skipped: 12



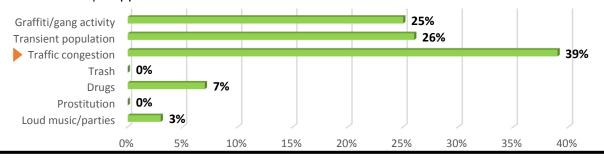
91502

Answered: 47 | Skipped: 7



91504

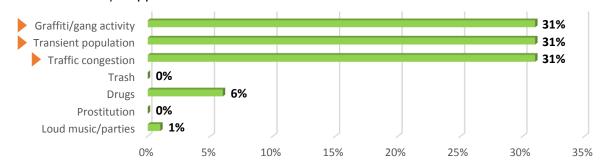
Answered: 217 | Skipped: 48



Q. 12 (Quality of Life Concerns by Zip Code - Continued)

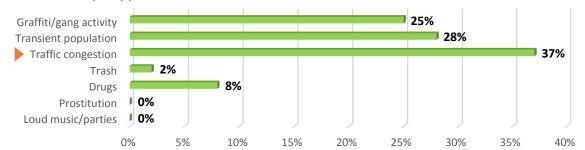
91505

Answered: 248 | Skipped: 49



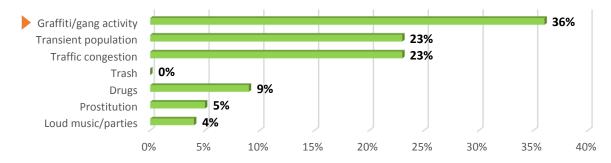
91506

Answered: 178 | Skipped: 21



OTHER

Answered: 22 | Skipped: 23



SAFETY

The fifth dimension of the study focused on perceptions of safety in the City of Burbank. Respondents were asked about how safe they feel in specific situations, how safety today compares to safety five years ago in Burbank, and their overall feeling of safety in Burbank.

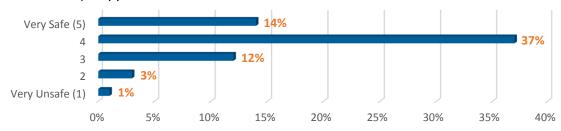
SUMMARY OF THE RESULTS

Q.13 Please rate how safe you feel in the following situations:

Answered: 857 | Skipped: 154

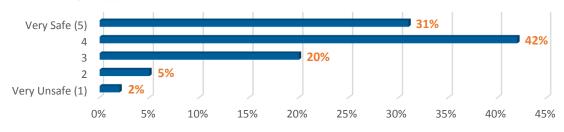
IN MY HOME

Answered: 853 | Skipped: 4



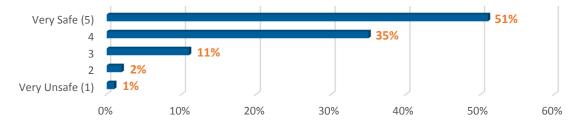
IN MY NEIGHBORHOOD

Answered: 849 | Skipped: 8



IN PUBLIC DURING DAYLIGHT

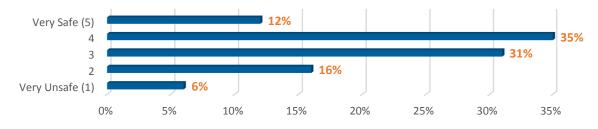
Answered: 852 | Skipped: 5



Q. 13 (Safety, Specific Situations - Continued)

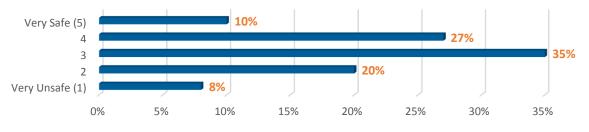
IN PUBLIC DURING DARKNESS

Answered: 854 | Skipped: 3



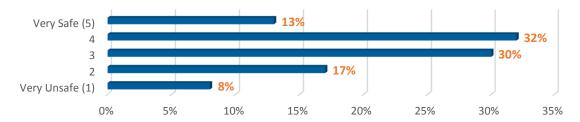
IN PARKING STRUCTURES

Answered: 851 | Skipped: 6



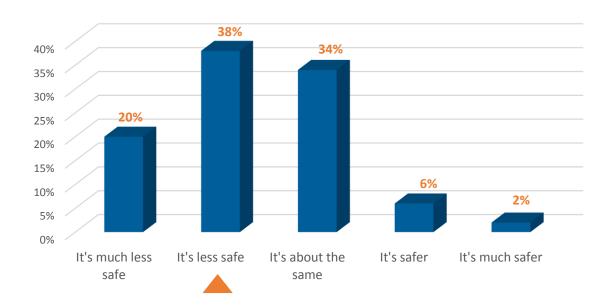
DRIVING ON THE ROADWAYS

Answered: 851 | Skipped: 6



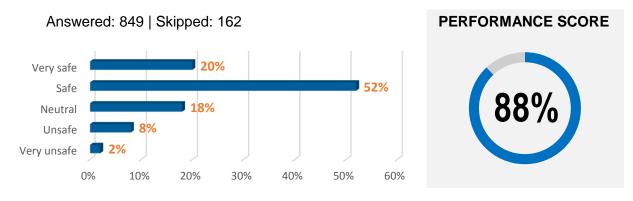
Q. 14 In your opinion, how does overall safety today compare to safety five years ago in Burbank?

Answered: 848 | Skipped: 163



The majority of respondents said they feel safety has declined in Burbank over the past five years.

Q. 15 Overall, how safe do you feel in the City of Burbank?



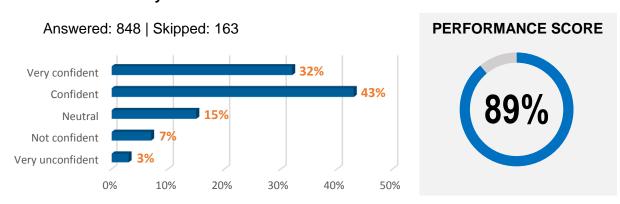
The majority of the respondents indicated they feel safe in the City of Burbank.

PUBLIC CONFIDENCE & SATISFACTION

The Burbank Police Department fosters strong working relationships with the community. The sixth dimension of the study asked respondents to provide their level of confidence in the Burbank Police Department's ability to address and handle the needs of the community as well as satisfaction with the services provided by the Burbank Police.

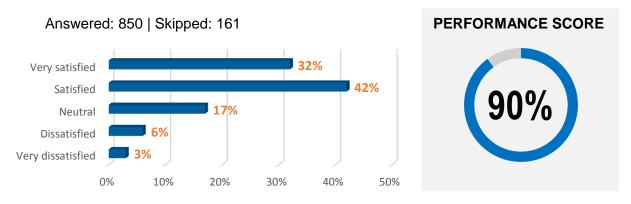
SUMMARY OF THE RESULTS

Q. 16 Please rate your overall confidence in the Burbank Police Department being able to address and handle your needs.



The majority of respondents reported feeling confident in the Department's ability to address and handle their needs.

Q. 17 Please rate your overall satisfaction with the services of the Burbank Police Department.



Respondents indicated they are satisfied with the services provided by the Burbank Police Department.

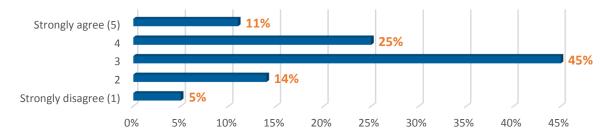
COMMUNITY OUTREACH

The seventh and final dimension of the study focused on community outreach, specific to social media and Burbank Police Department programs and events. The Burbank Police currently uses several social media outlets, including Facebook, Twitter, Instagram, YouTube, and Nixle. The Burbank Police also host their own website at www.BurbankPD.org. The Burbank Police use social media and the website to communicate with the public and keep the community informed of critical incidents, news releases and Department events. In this dimension, respondents were asked to rate their familiarity with Burbank Police social media pages and various Department programs and events.

SUMMARY OF THE RESULTS

Q. 18 Please rate the following statement: "The Burbank Police Department has a strong social media presence."

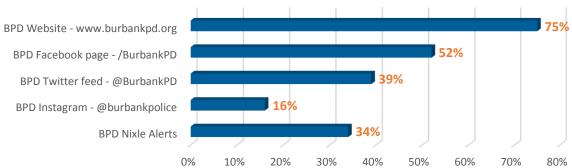
Answered: 818 | Skipped: 193



The majority of respondents were somewhat neutral when assessing the social media presence of the Burbank Police Department.

Q. 19 I am familiar with the following Burbank Police Department social media outlets:

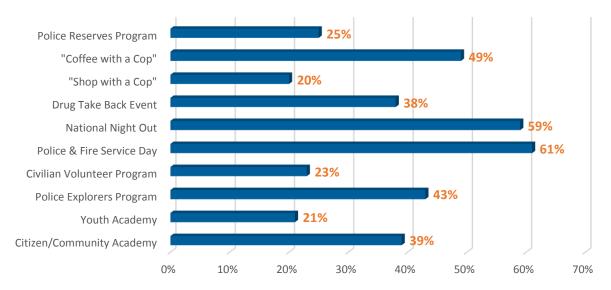




Respondents were most-familiar with the Burbank Police Department website and least-familiar with the Burbank Police Department Instagram account.

Q. 20 I am familiar with the following Burbank Police Department programs and events:





Respondents were most-familiar with Police & Fire Service Day followed by National Night Out. They were least-familiar with "Shop with a Cop" and the Burbank Police Youth Academy.

Q.21 Is there anything you would like to tell us?

Answered: 540 | Skipped: 471

This question was free-form and allowed respondents to provide feedback, comments, recommendations and other information to the Burbank Police Department. The responses were reviewed, at length, by the Burbank Police Department Administration as well as various components within the Department related to any issues or concerns (e.g., traffic complaints to the Traffic Bureau).

The Burbank Police Department would like to thank all participants who took part in this survey. Your feedback is critical in our success and it's imperative that the Burbank Police seek feedback on a continuous basis in order to maintain healthy partnerships and open lines of communication with residents, businesses and other members of our community.

SUMMARY

This was the first community survey conducted by the Burbank Police Department since 2014. The survey was visited a total of 1,956 times, with 830 completed responses and 181 partial responses. The following is a summary of the results:

DIMENSION	SUMMARY
DEMOGRAPHICS	The majority of respondents in this study were female. Participants ranged in age, with the majority between the ages of 25 and 49. The bulk of participants identified themselves as residents of Burbank in zip code 91505.
QUALITY OF SERVICE	The majority of respondents who had recent contact with the Burbank Police Department indicated they were very pleased with the services provided. Participants felt that the personnel of the Burbank Police Department were professional, fair, helpful and courteous, and that they addressed concerns and arrived to calls for service in a timely manner.
PERCEPTIONS OF CRIME	The majority of respondents felt there is an overall strong police presence in the City of Burbank but presence is somewhat lacking in their specific neighborhoods. The most concerning crime issues reported were reckless driving offenses and burglaries. The least-most concerning crime issue was driving under the influence. The following is the final ranking of crime issues according to the survey, from most-concerning to least-concerning: 1. Speeding & reckless driving 2. Break-ins (burglaries) 3. Violent crimes (assaults, robberies, etc.) 4. Gang-related crimes 5. Theft crimes, including auto theft 6. Driving under the influence

DIMENSION	SUMMARY
QUALITY OF LIFE	Respondents were most-concerned with traffic congestion as a quality of life issue in Burbank. The least-most concerning quality of life issue was prostitution, as less than one-half of one percent of respondents identified it as a problem. The following is the final ranking of crime issues according to the survey, from most-concerning to least-concerning: 1. Traffic congestion 2. Graffiti / gang activity 3. Transient population 4. Drugs 5. Loud music / parties 6. Trash 7. Prostitution
SAFETY	Respondents reported feeling safe in the City of Burbank and in their neighborhoods. Results showed respondents feel the most-safe while in their homes, and the least safe while in parking structures and driving on roadways. Respondents felt as though safety in Burbank has declined over the past five years.
PUBLIC CONFIDENCE & SATISFACTION	Overall, respondents reported feeling confident in the ability of the Burbank Police Department to address and handle the needs of the community. Along those same lines, the majority of survey participants indicated they are satisfied with the services provided by the Burbank Police Department
COMMUNITY OUTREACH	The majority of respondents were somewhat neutral in assessing the Burbank Police Department's presence on social media. Survey participants reported being most-familiar with the Department's website and Facebook page, and least-familiar with the Department's Instagram account. In regards to Department programs and events, respondents said they are most-familiar with Police & Fire Service Day followed by National Night Out. They are least-familiar with "Shop with a Cop" and the Burbank Police Youth Academy.

APPENDIX A COPY OF SURVEY QUESTIONNAIRE



2017 Burbank Police Department Community Survey

Introduction and Demographics

In an ongoing effort to monitor and improve the services we provide to the public, the Burbank Police Department is asking for your assistance in evaluating our performance, as well as issues concerning crime, safety and the quality of life in the City of Burbank. By participating in this survey, you will help the Burbank Police Department identify and address your concerns, develop solutions to current and potential problems, improve department and community programs, and better serve the needs of the community.

	ease note, this is an anonymous survey. Any demographic and/or geographic information you provide is strictly used for the rposes of analyzing and improving police services in your area.
Th	e first section of our survey gathers some basic information about you, the respondent.
1.	What is your gender?
	♦ Female
2.	What is your age?
	O Under 18
	◆ 18 to 24
	♦ 25 to 49
	♦ 50 to 74
	♦ 75 or older
3.	What is your relationship to the city of Burbank?
	O I'm a resident of Burbank
	O I represent a business in Burbank
	O I'm visiting Burbank
4.	What is your zip code?
	O 91501
	◇ 91502
	◇ 91504
	◊ 91505
	◇ 91506
	♦ Other

5.	In the past 12 months, how many direct contacts have you had with the Burbank Police Department?*
	♦ No contact
	♦ One to Two
	♦ Three to Five
	♦ Six or More

Quality of Service Assessment

Based on your previous contact(s) with BPD, please provide your assessment of the quality of service(s) you received.

6.	What was the nature of your contact(s) with the Burbank Police Department? (check all that apply)
	☐ I called the police
	☐ Traffic stop
	☐ Witness to an incident
	☐ Victim of a crime
	☐ Arrested / Suspect in a crime
	☐ Traffic collision
	☐ Community event
	☐ Other (Please Specify)

following state	me	ents	5:			
Burbank PD arrive	d in	a tin	nely	manr	ner	
	1	2	3	4	5	
Strongly Disagree	\Diamond	\Diamond	\Diamond	\Diamond	\Diamond	Strongly Agree
Burbank PD was co	ourte	eous				
	1	2	3	4	5	
Strongly Disagree	\Diamond	\Diamond	\Diamond	\Diamond	\Diamond	Strongly Agree
Burbank PD was pr	ofes	ssion	nal			
	1	2	3	4	5	
Strongly Disagree	\Diamond	\Diamond	\Diamond	\Diamond	\Diamond	Strongly Agree
Burbank PD was h	elpf	ul				
	1	2	3	4	5	
Strongly Disagree	\Diamond	\Diamond	\Diamond	\Diamond	\Diamond	Strongly Agree
Burbank PD treated	l me	e fair				
	1	2	3	4	5	
Strongly Disagree	\Diamond	\Diamond	\Diamond	\Diamond	\Diamond	Strongly Agree
Burbank PD addre	sse	d my	con	cerns	6	
	1	2	3	4	5	

7. Based on your recent contact(s) with the Burbank Police Department, please rate the

Crime, Safety and Quality of Life

This section will seek your opinions and perceptions across a broad range of topics related to life in Burbank.

8. I feel there is a strong police presence in:

1	2	3	4	5	
\Diamond	\Diamond	\Diamond	\Diamond	\Diamond	Strongly Agree
nk					
1	2	3	4	5	
\Diamond	\Diamond	\Diamond	\Diamond	\Diamond	Strongly Agree
				0 0 0 0 0 nk 1 2 3 4	1 2 3 4 5

9. Based on your perception, please rate the following crime issues in Burbank, with zero representing no problem, 1 representing a neutral position, 2 a minor problem, and 3 representing a major problem: Residential Break-ins 0 1 2 3 Not a Problem O O O Major Problem Business Break-ins 0 1 2 3 Not a Problem O O O Major Problem Theft 0 1 2 3 Not a Problem O O O Major Problem Auto Theft 0 1 2 3 Not a Problem O O O Major Problem Gang Violence & Graffiti 0 1 2 3 Not a Problem \Diamond \Diamond \Diamond Major Problem Driving Under the Influence 0 1 2 3 Not a Problem O O O Major Problem Speeding / Reckless Driving 0 1 2 3 Not a Problem \Diamond \Diamond \Diamond Major Problem Violent Crimes (assaults, robberies, etc.)

10. Of the following crime issues, which is MOST concerning to you? (select one)

- O Break-ins (burglaries)
- Theft crimes, including auto theft
- O Gang-related crimes
- Speeding & reckless driving
- O Driving under the influence
- Violent crimes (assaults, robberies, etc.)

zero representing no problem, 1 representing a neutral position, 2 a minor problem, and 3 representing a major problem: Graffiti / Gang Activity 0 1 2 3 Not a Problem O O O Major Problem Transient Population 0 1 2 3 Not a Problem O O O Major Problem Traffic Congestion 0 1 2 3 Not a Problem \Diamond \Diamond \Diamond Major Problem Trash 0 1 2 3 Not a Problem O O O Major Problem Drugs 0 1 2 3 Not a Problem ○ ○ ○ Major Problem Prostitution Not a Problem O O O Major Problem Loud Music / Parties 0 1 2 3 Not a Problem O O O Major Problem

11. Based on your perception, please rate the following quality of life issues in Burbank, with

12. Of the following quality of life issues, which is MOST concerning to you? (select one) ◇ Graffiti / Gang Activity ◇ Transient Population ◇ Traffic Congestion ◇ Trash ◇ Drugs ◇ Prostitution ◇ Loud music / Parties

3.	Please rat	e h	OW	safe	e yo	u fe	eel in the
	In my home						
		1	2	3	4	5	
	Very Unsafe	\Diamond	\Diamond	\Diamond	\Diamond	\Diamond	Very Safe
	In my neighb	orho	ood				
		1	2	3	4	5	
	Very Unsafe	\Diamond	\Diamond	\Diamond	\Diamond	\Diamond	Very Safe
	In public duri	ng d	laylig	jht			
		1	2	3	4	5	
	Very Unsafe	\Diamond	\Diamond	\Diamond	\Diamond	\Diamond	Very Safe
	In public duri	ng d	larkn	ess			
		1	2	3	4	5	
	Very Unsafe	\Diamond	\Diamond	\Diamond	\Diamond	\Diamond	Very Safe
	In parking str	ructu	ıres				
				3	4	5	
	Very Unsafe	\Diamond	\Diamond	\Diamond	\Diamond	\Diamond	Very Safe
	Driving on th	e roa	adwa	avs			
	Diving on an	1			4	5	
	Very Unsafe	\Diamond					Very Safe
14.	In your op	oinio	on, l	how	√ do	es	overall sa
	O It's much	safe	er				
	O It's safer						
	It's about	the	sam	е			
	O It's less s	afe					
	O It's much	less	safe)			

15.	Overall, how safe you do you feel in the City of Burbank?
	♦ Very safe
	♦ Safe
	♦ Neutral
	♦ Unsafe
	♦ Very unsafe
16.	Please rate your overall confidence in the Burbank Police Department being able to address & handle your needs.
	♦ Very confident
	♦ Confident
	♦ Neutral
	O Not confident
	♦ Very unconfident
17.	Please rate your overall satisfaction with the services of the Burbank Police Department.
	♦ Very satisfied
	♦ Satisfied
	♦ Neutral
	♦ Dissatisfied
	♦ Very dissatisfied

Police Department Programs

This section of our study will measure your knowledge of various department programs and help us to expand and improve them.

	1	2	3	4	5			
ongly Disagr	e O	\Diamond	\Diamond	\Diamond	\Diamond	Strongly Agree		
). I am fa media d						_	ce De	partment social
□ вР) Website	e - w\	ww.b	urba	nkpd.o	org		
□ вР) Facebo	ok pa	age -	/Bur	bankP	D		
□ вр) Twitter	feed	- @E	Burba	ınkPD			
□ вР) Instagra	am - I	burba	ankp	olice			
) Instagra		burba	ankp	olice			
			burba	ankp	olice			
□ BP O. Lam fai	Nixle Al	lerts ith t	:he 1	follo	wing	g Burbank Polic	ce Dep	partment
BPI am fai program	Nixle Al niliar w ns & eve	lerts ith t ents	the t	^f ollo	owing kall t	g Burbank Polio hat apply)		
D. I am fai prograr	O Nixle Al niliar w os & eve en/Comr	ith tents	the f : (cl	Follonecl	owing kall t			Youth Academy
D. I am fai prograr Cit	Nixle Al niliar w ns & eve en/Comr	ith tents	the fine fine fine fine fine fine fine fin	follonecl necl ndem	owing kall t			Youth Academy Civilian Volunteer Program
D. I am fai prograr Cit Po	niliar was & even ce Explored & Fire	ith tents munity rers F	the fine fine fine fine fine fine fine fin	Follonech nech udem am	owing kall t			Youth Academy Civilian Volunteer Program National Night Out
O. I am fai prograr Cit Po Po	Nixle Al niliar w ns & eve en/Comr	ith tents munity rers F	the first (cl	Follonech nech udem am	owing kall t			Youth Academy Civilian Volunteer Program